| State Historical Society of Iowa (November 2005) | State Inventory No. 09: ☐ Part of a district with Relationship: ☐ Contributes to a pote National Register Status 9-Digit SHPO Review & ☐ Non-Extant (enter ye | known bour Contributing ntial district ::(any that a Compliance | ndaries (enter in Noncontine with yet unknot pply) Listed | ributing own boundaries I De-listed NHL | □ DOE |
|---|--|---|---|---|----------|
| 1. Name of Property | | | | | |
| historic name Terry, Eri and Nanc | y, House | | | | |
| other names/site number | | | | | |
| 2. Location | | | | | |
| street & number 222 5 th Ave NW city or town Waverly Legal Description: (If Rural) Towns | · | □ v wnship No. | | Section Quarter of | |
| (If Urban) Subdivision J.J. Sm 3. State/Federal Agency Certific | | Block(s) | <u>6</u> Lo | ot(s) Lot 5 & W 5.5' Lot 6 | <u> </u> |
| 4. National Park Service Certific | | | | | |
| 5. Classification | <u> </u> | • | | | |
| Category of Property (Check only o building(s) district site structure object | Number of Resour If Non-Eligible Professor Enter number of: building sites structure objects Total | s | | nperty, enter number of: Noncontributing 1 buildings sites structures objects 1 Total | |
| Name of related project report or metaltie Waverly's NW & SE Neighborhood 6. Function or Use | | | | rical Architectural Data Base N | |
| Historic Functions (Enter categories | from instructions) | Current I | Functions (Ente | er categories from instructions |) |
| 01A Single Dwelling | | 01A Sing | le Dwelling | | |
| 01C05 Garage | | 01C05 G | <u>arage</u> | | |
| | | | | | |
| 7. Description | | | | | |
| Architectural Classification (Ente | r categories from instructions) | Materials | Enter categories | s from instructions) | |
| 09A02 Gable-Front-and Wing | | foundatio | n <u>′</u> | 16 Clay Tile (block/brick) | <u>l</u> |
| | | walls (vis | ible material) (| <u>09 Asbestos</u> | |
| | | roof | <u>(</u> | 08A Asphalt/Shingle | |
| Narrative Description (⊠ SEE | CONTINUATION SHEET | other S, WHICH | MUST BE CON | MPLETED) | |
| 8. Statement of Significance Applicable National Register Criteria Yes No More Research R Yes No More Research R Yes No More Research R Yes No More Research R | a (Mark "x" representing your op ecommended A F ecommended B F ecommended C F | pinion of eligibi Property is as Property is as Property has | lity after applying resociated with signs sociated with the distinctive archite | elevant National Register crite | S. |

| County Bremer Address City Waverly | 222 5 th Ave NW | | Site Number <u>09-00775</u> District Number <u>09-00621</u> |
|--|--|--|---|
| Criteria Considerations A Owned by a religious institution for religious purposes. B Removed from its original locat C A birthplace or grave. D A cemetery | ☐ F A d tion. ☐ G Les | econstructed building, object, or stommemorative property. s than 50 years of age or achieve years. | |
| Areas of Significance (Enter categories 02 ARCHITECTURE | es from instructions) | Significant Dates Construction date 1893 ⊠ check if circa or e Other dates, including renovation Garage - 1982 | estimated date |
| Significant Person (Complete if National Register Criterion B is r | | Architect/Builder Architect Builder | |
| Narrative Statement of Signific | | NUATION SHEETS, WHICH M | IUST BE COMPLETED) |
| 9. Major Bibliographical Reference Bibliography ⊠ See continuation sheet f | | Joe and other sources used in prepar | ing this form |
| 10. Geographic Data | or citations of the books, artic | nes, and other sources used in prepar | ing this form |
| UTM References (OPTIONAL) | | | |
| Zone Easting | Northing | Zone Easting | Northing |
| 1 | | 2 | |
| 3 | | 4 | |
| See continuation sheet for addi | tional UTM references or cor | nments | |
| 11. Form Prepared By | | | |
| name/title Marlys Svendsen, Svend | sen Tyler, Inc. | | |
| organization for City of Waverly, His | | ımission | date <u>9/2013</u> |
| street & number N3834 Deep Lake | | | elephone <u>715/469-3300</u> |
| city or town Sarona | | state <u>WI</u> | zip code <u>54870</u> |
| ADDITIONAL DOCUMENTATION (| Submit the following items | with the completed form) | |
| ☐ Photos/illustrations without nega FOR CERTAIN KINDS OF PROPEI 1. Farmstead & District: (List of struct) 2. Barn: a. A sketch of the frame/truss con b. A photograph of the loft showin c. A sketch floor plan of the interio State Historic Preservation Office Concur with above survey opinion of | ings and structures on the k and white photos. If the des, a photo/catalog sheet particular inventory site: # Frame/s # Frame | site in relation to public road(s). photos are taken as part of a surveneeds to be included with the neglect plot # Date Taker Date Sheet for list of photo roll or slide enventory file. FOLLOWING AS WELL estimated year built, and contributing rawing a typical middle bent of the along one side. Tong with the barn's exterior dimensions This Line In More | gatives/slides and the following n n n n n n n n n n n n n n n n n n |
| ☐ This is a locally designated pro | | · — — — | |
| Comments: | | | |

Date: __

Evaluated by (name/title):

Site Number <u>09-00775</u>
Related District Number 09-00621

Iowa Site Inventory Form Continuation Sheet

Page 1

| Terry, Eri and Nancy, House | Bremer |
|-----------------------------|---------|
| Name of Property | County |
| 222 5 th Ave NW | Waverly |
| Address | City |

7. Description

This single-family house is estimated to have been built in 1900 according to Bremer County Assessor records. Property transfer records show Eri Terry acquiring the property from M.M. Watkins on May 6, 1892. A newspaper account the following September in the *Bremer County Independent* show ?????????that the house was under construction. The 1894 plat map shows a house with the same footprint in place. Together these public records suggest that the house was erected in ca. 1893 making the Assessor's estimate accurate.

This frame house is an example of a vernacular Gable-Front-and-Wing 2-story house form. The house has a newer concrete block foundation (not the original stone foundation) with asbestos shingle siding on the walls and ornamental diamond-cut shingles in the gables of the house and dormers. A moderate-pitched intersecting-gable roof has moderate-width eaves with gable wall dormers on the south and west facades. The front porch has a shed-roof and is tucked in the right-hand ell. A matching gabled entrance hood is set over the steps. The original porch ornamentation includes three turned posts across the front with matching half-columns against the walls. The balustrade has closely spaced turned spindles but the porch skirting has been replaced by a block foundation. Fenestration throughout the house includes a mix of original windows on the upper level and replacement windows in shorter openings on the first floor. All are 1/1 double-hung windows.

A detached frame double-bay garage has a broad, low-pitched front-gable roof with very wide clapboard-style siding. The construction date provided by Assessor records is 1982. The garage is considered noncontributing.

Alterations: asbestos siding (undated); garage, 1982.

8. Significance

The Terry House at 222 5th Ave NW was built in ca. 1893 and is an example of a vernacular Gable-Front-and-Wing 2-story house form. It is typical of similar large-scale first generation housing completed during the neighborhood's robust building decades before and after 1900. The house qualifies for the National Register of Historic Places as a contributing resource to the historic district under Criteria A and C but the garage is noncontributing because of recent age.

Eri Terry (1927-1913) and his wife Nancy (headstone reads "Cornelia") owned this property beginning in May 1892 and had a house under construction by that fall. According to the 1895 Iowa Sate Census, Eri (Ery) Terry was from New York and his wife was from Ireland. In 1895, Eri was a retired farmer and the couple's son, Cecil, was still residing at home. In January 1913, Eri died but Nancy continued to reside here for another year, selling the house to Nick Fehring. In 1937, the house passed to Anna Fehring. She sold it to W.H. and Mathilda Buhrow in 1955 and they resold it four years later to Hubert H. and Maxine Barber. They held the house until 1973 when it was sold to Duane and Melinda Bearman who held it briefly reselling it to Duane and Mary Ahrens in 1975.

Site Number 09-00775
Related District Number 09-00621

Iowa Site Inventory Form Continuation Sheet

Page 2

| Terry, Eri and Nancy, House | Bremer |
|-----------------------------|---------|
| Name of Property | County |
| 222 5 th Ave NW | Waverly |
| Address | City |

9. Sources

Atlas of Bremer County, Iowa. Waverly, Iowa: Waverly Publishing Company, 1917.

Atlases of Bremer County. microfilm copies of atlases for 1875, 1894 and 1927, Waverly Public Library.

Bremer County History Book Committee. *Bremer County History, 1985.* Dallas, Texas: Taylor Publishing, 1985.

Grawe, Joseph F. *History of Bremer County, Iowa, Volumes I and II.* Chicago: S.J. Clarke Company, 1914.

History of Butler and Bremer Counties, Iowa. Springfield, Illinois: Union Publishing, 1883.

Sanborn Company Maps. New York: Sanborn Map Company, 1885, 1892, 1897, 1905, 1915, 1927, and 1927 updated to 1943.

Vertical file collection, Waverly Public Library.

Waverly building histories, miscellaneous bound volumes in reference collection, Waverly Public Library.

Waverly city directories, 1899 and 1913.

Waverly Heritage Days historical walking tour brochures for 1995, 1996, 1997, 1998, 1999 and 2000.

Waverly Historic Photo Collection, Waverly Public Library.

Waverly newspapers: *Bremer County Independent*, 9/8/1892, p4c1.

Iowa Site Inventory Form Continuation Sheet

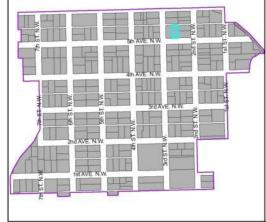
Page 3

| Terry, Eri and Nancy, House | Bremer |
|-----------------------------|---------|
| Name of Property | County |
| 222 5 th Ave NW | Waverly |
| Address | City |

Site Map: Bremer County GIS Department, 12/2011.

222 5th Ave NW PIN 0535361003









Iowa Site Inventory Form Continuation Sheet

Page 4

| Terry, Eri and Nancy, House | Bremer |
|-----------------------------|---------|
| Name of Property | County |
| 222 5 th Ave NW | Waverly |
| Address | City |

Photographs: 222 5th Ave NW, looking northwest and north, Marlys Svendsen, photographer, 11/3/2011.






Iowa Site Inventory Form Continuation Sheet

Page 5

| Terry, Eri and Nancy, House | Bremer |
|-----------------------------|---------|
| Name of Property | County |
| 222 5 th Ave NW | Waverly |
| Address | City |

Photographs: 210 5th Ave NW, porch and gable dormer details, looking north, Marlys Svendsen, photographer, 11/3/2011.



Iowa Site Inventory Form Continuation Sheet

Page 6

| Terry, Eri and Nancy, House | Bremer |
|-----------------------------|---------|
| Name of Property | County |
| 222 5 th Ave NW | Waverly |
| Address | City |

Photographs: 210 5th Ave NW, looking northeast and southeast, Marlys Svendsen, photographer, 11/3/2011.





Iowa Site Inventory Form Continuation Sheet

Page 7

| Terry, Eri and Nancy, House | Bremer |
|-----------------------------|---------|
| Name of Property | County |
| 222 5 th Ave NW | Waverly |
| Address | City |

Photographs: 222 5th Ave NW, garage, looking northeast, Marlys Svendsen, photographer, 11/3/2011.



Iowa Site Inventory Form Continuation Sheet

Page 8

| Terry, Eri and Nancy, House | Bremer |
|-----------------------------|---------|
| Name of Property | County |
| 222 5 th Ave NW | Waverly |
| Address | City |

Photographs: 222 5th Ave NW, looking north and northeast, Justine Zimmer, IHSEMD, photographer, 4/23/2009





Iowa Site Inventory Form Continuation Sheet

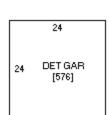
Page 9

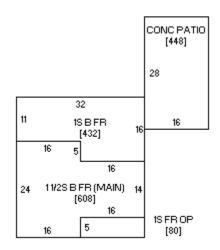
| Terry, Eri and Nancy, House | Bremer |
|-----------------------------|---------|
| Name of Property | County |
| 222 5 th Ave NW | Waverly |
| Address | City |

Additional Information:

Floor plan, 222 5th Ave NW, Bremer County Assessor website; available at http://beacon.schneider corp.com/PhotoEngine/Sketch.aspx?appid=330&keyvalue=0535361003&index=0&size=0; accessed 08/10/2013.







Sketch by www.camavision.com